





Train the Trainers in Food Safety and Nutrition





Hygienic Handling of Food and Hygiene of our surrounding

MODULE 3 Level 3: 12 to 17 years

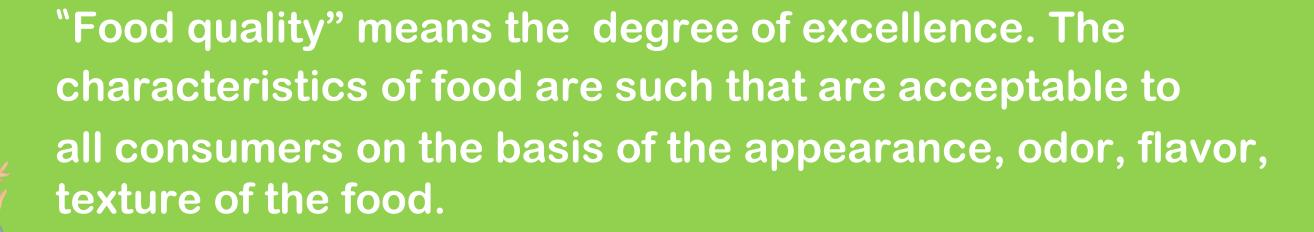




FOOD QUALITY & SAFETY



Food Quality



It also includes nutritional value of the food and purity of food.

Food Quality ensures:



No adulteration No fraud No spoilage No contamination





You may wonder what is Food Safety?

- It means food must first be safe to eat
- It should be free of hazards that may make food injurious to the health of consumers

How to achieve Food Safety?



To retain its quality and nutritive value and would be safe to eat



Recap of Microorganisms

Living things that cannot be seen with the naked eye

- 3 different types of microorganisms:
- Good microorganisms
 - Useful in making food and drinks (e.g. cheese, yoghurt etc.)
 - Making medicine (e.g. Penicillin)
 - Help digest food in the gut
- Bad microorganisms
 - Do not usually make people sick
 - Cause food to smell bad, taste horrible and look disgusting
- Dangerous microorganisms
 - Make people sick, even kill!
 - Called "pathogens"

MORE ABOUT MICROORANISMS

- Microorganisms are so small that it takes 1 million to cover the head of a pin.
- Bacteria, viruses, yeasts, moulds and parasites are all microorganisms.
- The smell, taste and appearance of food are not very reliable indicators of whether the food will make you sick.



- Common dangerous food-borne microbes are:
 - Bacteria (Salmonella, Shigella, Campylobacter and E. coli)
 - Parasites (Giardia, Trichinella)
 - Viruses (Hepatitis A, Norovirus)









Do a short survey at home to see how food safety is ensured at home.

- Have you noticed how your Mother selects good quality wholesome food from reliable sources
- She will reject contaminated or poisonous food
- Mummy will check for date of expiry of the food product
- She will also remove unsafe or unfit food from the fridge





1) She keeps the dishes covered

2) She keeps cooked food into the refrigerator to avoid bacteria from multiplying in the food



These are 5 Keys to Safer Food!









SEPARATE RAW AND COOKED



COOK **THOROUGHLY**



KEEP FOOD AT



USE SAFE WATER SAFE TEMPERATURE AND RAW MATERIALS







NON-PERISHABLE FOODS

- Stay good up to a year
- Sugar, legumes, whole grains, oil, preserves like pickles
- In a cool, dry place
- SEMI-PERISHABLE FOODS
 - Stay good up to a few weeks few months
 - Semolina, gram flour, vegetables like onions & potatoes, apples and frozen foods
 - In well ventilated cool rooms or fridge.
- PERISHABLE FOODS
 - Spoil within a day
 - Items we consume everyday: milk, eggs, meat, fish, poultry and most fruits and vegetables specially green leafy vegetables.





What is Food Spoilage?

It is defined as decomposition & damage caused to food by various agents, making it unsuitable for consumption.



The term CONTAMINATED foods is not fit to be eaten for sanitary reasons.

Although food may look, smell and taste good, it may contain harmful chemicals, non-food matter and microbes.

Contaminated food is also considered as spoilt.



Both spoilt and contaminated food should be discarded.

Spoilt food has an unattractive colour, smell, taste and looks unfit to eat.







How does food spoil?

- Foods with high amounts of proteins, moisture and other nutrients become an ideal medium for bacterial growth.
- They have short shelf-life of a few hours to a few days after which they will spoil rapidly and are responsible for the outbreak of some food borne diseases

How does food spoil?

Look around you!

Natural Enzymatic changes

Microbial action

Chemicals

Stones, grit, irradiation

Insects & Bugs

Physical damage

Air Water Soil Dust





What is a contaminant?



Anything naturally introduced into the product or intentionally added during stages of the food chain from the farm to the table, which may cause harm to the consumer.



Types of Contaminants



Biological

(rats droppings, beetles weevils, insects body parts flies, worms bacteria, virus etc.)

Physical

(glass, metal, bone, hair, feathers, shell, stone, grit, etc.)

Chemical

(food additives, inks, heavy metals, pesticides residues etc.)



Cross Contamination...



- Transfer of pathogens from contaminated food (usually raw) to ready-to-eat food by direct, drip or indirect contact.
- It can occur at any stage during processing, transportation, storage, distribution or even consumption.







- Hands
- Clothes, utensils and equipment
- Food contact surfaces
- Hand contact surfaces



How does Cross Contamination take place?



Food to food transfer

> Food to surface transfer

Surface to surface transfer

Not washing hands after handling each item





Prevent Cross Contamination

- Keep raw & cooked food apart
- Store cooked food above raw food in fridge
- Color code chopping boards & knives
- Practice hand hygiene






Food Poisoning, **Food Infection** & Food Allergies



Food borne illness/disease



It is a general term applied to all types of illnesses caused by microbes, substances or any kind of material present in the food we have eaten.


Food borne illness/disease

Food Poisoning

Food Infections and

Food Allergies

We must be safe from them!





Food Poisoning



It is an illness caused by toxins present in contaminated food!

On consumption, the toxin irritates the lining of the GI tract causing symptoms such as vomiting, abdominal pain and diarrhoea.

The toxin maybe...

- 1) Poisonous chemical
- 2) Naturally occurring poison eg-Solanine in green potatoes
- 3) Toxic metabolite excreted by bacteria

Food Poisoning



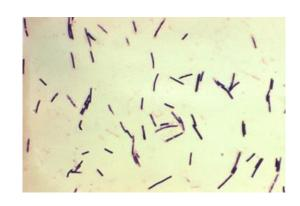
Toxin is Produced during growth of Bacteria in contaminated food.

Symptoms appear in one to six hours after consuming food.

Food may not contain any living bacteria, which may have been destroyed during reheating.

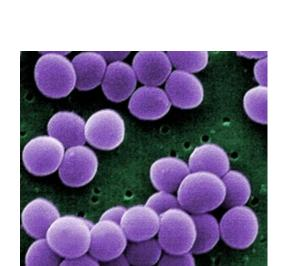


Types of Bacterial Food Poisoning




Clostridium perfringens





Staphylococcus aureus



Bacillus cereus





Food Infection



A food infection is an illness caused by microbes. It happens when we consume food which contains living bacteria.

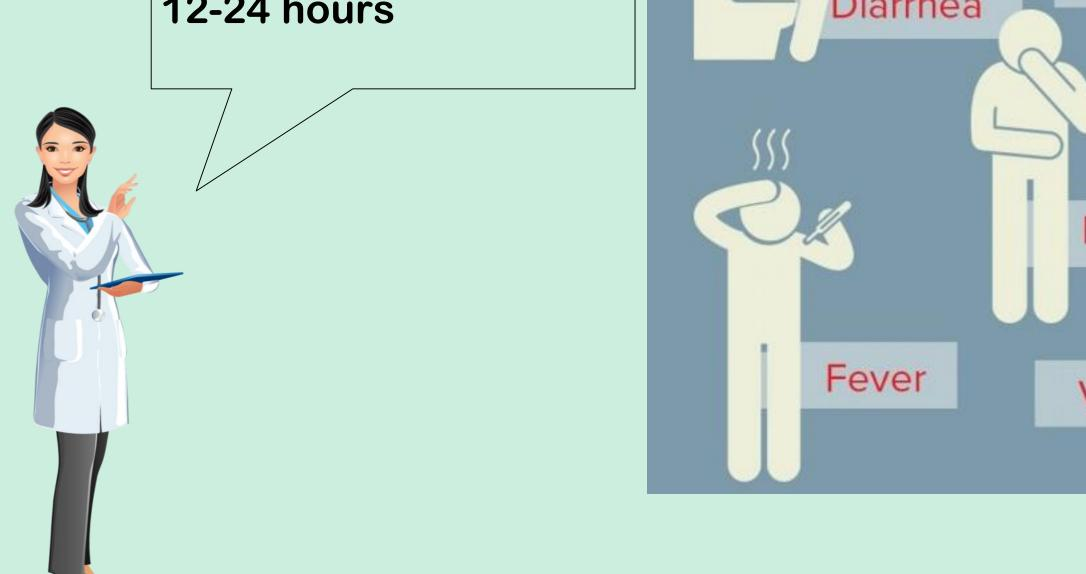
The bacteria multiply in our body and cause infection.

Symptoms occur when body reacts to presence of large number of bacteria or their metabolites.



Symptoms of Food Infection

Incubation period is longer, approximately 12-24 hours







DID YOU KNOW?



For bacterial food poisoning or food infection to occur, approximately one million or more bacteria must be present in food.



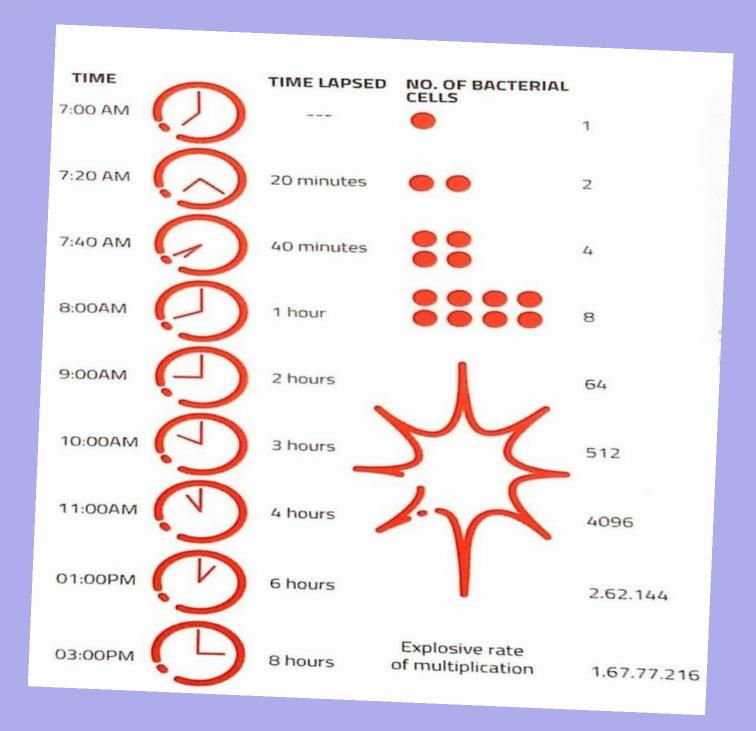
DID YOU KNOW?



Gastric juice present in our stomach is acidic and destroys some bacteria. We are more likely to contract a food borne illness when we overeat.

Bacterial Growth





Activity 1

- Bacteria multiply fast under favorable conditions in food
 - Bacteria are omnipresent & in large numbers

Assume 100 food poisoning bacteria are present in a perishable food

 How much time would it take for the bacteria to multiply and render the food harmful to health under favorable conditions.

(Hint – You may refer to the chart on Bacterial growth)

Activity 1 – Answer!

Time required is approx. 5 hours

At least, 1 million bacteria are required to be present in food to

cause food poisoning





Golden Rules of Handling Food

Prevent Contamination

Prevent Multiplication

Prevent Survival



What is Food Allergy?

An allergy is a special reaction some people show to some foods.

These reactions could be serious. These foods are otherwise harmless to most people.





Substances causing allergies are called **Allergens**



ALLERGEN ALERT

This item contains the following Allergens:		
□ Eggs	☐ Cereals containing Gluten	
Fish	☐ Celery and Celeriac	
☐ Lupin	☐ Sulphur Dioxide (preservative	
☐ Milk	found in some dried fruit)	
☐ Mustard	☐ Crustaceans (i.e.: prawns, crabs,	
☐ Peanuts	lobster & crayfish)	
□ Sesame	☐ Molluscs (i.e.: clams, snails,	
☐ Soya	mussels, whelks, oysters & squid)	
☐ Tree Nuts	Other	



Common Food Allergies







Symptoms of Allergies



General flushing of the skin

Swelling of throat and mouth

Severe breathlessness

Sudden feeling of weakness

Fall in blood pressure

Symptoms of Allergies



Urticaria or rashes on the body

Difficulty in swallowing and speaking

Abdominal pain, nausea and vomiting,

Sudden feeling of weakness

Loss of consciousness in some cases





Allergies must be taken seriously





Allergens cause the body's immune system to react often within minutes, but sometimes within hours.

In serious cases the person may go into life threatening anaphylactic shock.



Food handlers should know ingredients in food







How to control Allergies?



Read the ingredients on the food label carefully

The label must mention whether same processing plant is used for processing foods containing likely allergens

If you have an allergy read the menu description before ordering food in restaurants

For severe symptoms seek immediate medical attention

Loss of consciousness in some cases



How to control Allergies?



If you have an allergy, make sure that you communicate it effectively to your school.

All food handlers in school should know basic ingredients in each recipe &

Be briefed regarding allergens and its control.







- Prevent cross contamination
- III persons or carriers should not handle food
- Thorough cooking of potentially hazardous foods like mincemeat and cutlets
- Washing of salad vegetables, fruit thoroughly
- High standards of personal hygiene, hand washing

Control of Food Borne Diseases

- Strict segregation of raw/ high risk foods
- Proper temperature control
- Avoid untreated milk and milk products
- Improve hygiene of harvesters, slaughter house, retailers
- Training of food handlers including farm workers
- Increase consumer awareness



Prevent Food Contamination – 7 C's!

Check

Clean

Cover

Cross Contamination

Cook

Cool / Chill

Consume



7 C's of Control Food Contamination





Check



Select wholesome food at right stage of maturity.

If packaged, check 'Best before date'

PRINTED WITH PRIMERA'S LX-SERIES COLORLABEL PRINTER

Ingredients: Makka (Indian Corn) frozen & packed while fresh.

Directions: Thaw content of the pack by placing it in the open or in a dish containing water for a few minutes. Once thawed, don't re-freeze.

Visit us at
www.primeralabel.eu
~ Product of India ~





Batch No: Best Before: 5489351 DEC 2013

NUTRITICON FACTS

Serving size 100g Servings Per Container 3

Amount Per Serving		
Calories 98	Calories from Fat 9	
		Daily Value
Total Fat 3g		1%
Saturated Fat 0g		0%
Trans Fat 0g		
Sodium 5mg		0%
Total Carbohydrate 24g		7%
Dietary Fibre 3g		12%
Protein 29g	-	

Not a significant source of Sugars, Cholestrol, Vitamin A and Calcium.

*Percent Daily Values are based on a 2,000 calorie diet. Your daily value may be higher or lower, depending on your calorie needs.

Clean



Dry all items before storing them in the correct place







Cover

Keep all food covered

food kept in refrigerator should be covered to prevent contamination, drying out and absorbing odors.



If lids are unavailable, use cling film or aluminium foil.



Cross Contamination



Use separate chopping boards and knives for raw and cooked food.



Wash hand often to prevent cross contamination



Cook

Cooking destroys pathogenic organisms

> Increases taste, flavor and aroma and digestibility and increases shelf life!

> > Cook Reheat thoroughly. leftovers thoroughly. Check internal temperature of food is at least 70°







Chill

Cool food within 1 ½ to 2 hours if food is perishable and is to be served later.

Cool food in shallow containers or in a water/ice bath.

Refrigerate/freeze food within 1 ½ to 2 hours



Consume

Serve food in clean environment. Use clean crockery and cutlery.

> As far as possible, eat freshly prepared food. Do not waste food! Serve only what you can eat!

> > Rinse/wash dishes/tiffin boxes well after the meal is over.







Hygienic Storage of Food

- The dry food store or storeroom room temperature
- The refrigerator 1°C to 4°C chilled storage
- The deep freezer Temperature 18°C Frozen storage



Dry Food Storage



Used to store stable or non-perishable food

Storage area should be airy, well-lit, clean, protected from pests

Food should be kept cool, clean and covered

Rotate food supplies First-In, First-Out (FIFO)

Commodities should be inspected once a week for signs of spoilage



Refrigerator Storage



Used to store short-term perishable food

All food should be kept covered. Fruits like banana should not be refrigerated!

Rotate food supplies First-In, First-Out (FIFO)



What to store in Refrigerator?





Storage in Deep Freezer



Used for long term storage of perishable food and frozen food Items. (Ideal temperature is -180C).

Preservation happens by circulation of cold air. Hence, door should not be opened often.

Frozen foods should be thawed before use.
Once thawed, use immediately, do not refreeze.

Foods should be well wrapped to prevent freezer burn, cross contamination and absorption of odor and flavor.



DID YOU KNOW?





Food can remain frozen in a deep freezer for

up to 24 hours

if freezer is not opened!

DID YOU KNOW?



Freezer Temperatures must be maintained to prevent food spoilage!



FROZEN FOODS

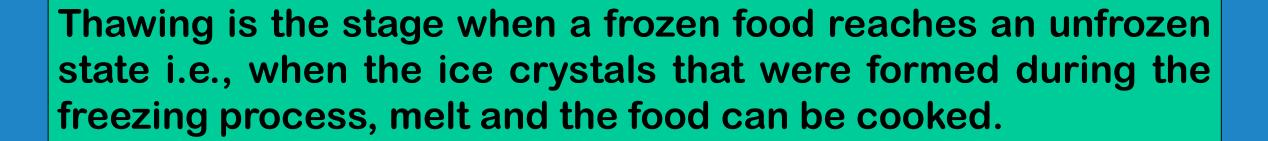
DID YOU KNOW?



Some shop keepers <u>switch off the deep</u> <u>freezer to save on power.</u>

Foods often thaw and refreeze.

Reject food with large number of ice crystals in the packet





- In the refrigerator below 4°C
- Under cold potable running water while it is still in the packet
- In the microwave oven if you are cooking it immediately

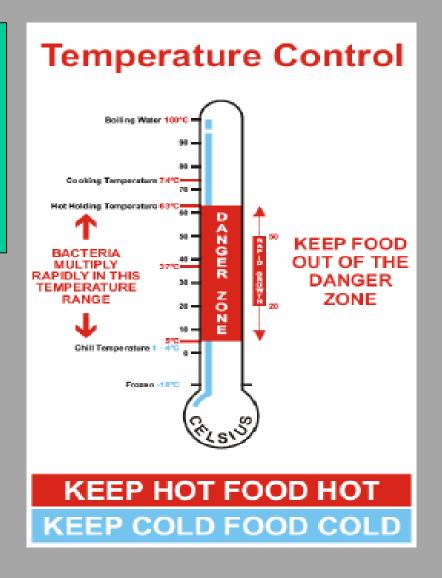


Use a probe thermometer to check internal temperature of cooked food!



You can't tell by *looking*.

Use a *food thermometer*to be sure!



Potable Water is drinking water free from harmful pathogens & toxic chemicals!

It is the main ingredient used in food preparation, for drinking and for cleaning food contact surfaces and equipment.

Potable water is essential for our survival!









Prevent Water Contamination in Kitchen...

- Store drinking water in a clean, covered container
- Clean the water container every day.
- If no use tap, use long handled glass for taking out water
- Do not dip hands or any container in the water
- Clean overhead tank and sump once in 6 months
- Keep tanks covered with well fitted lids
- Make ice from potable water only or purchase from reliable sources
- Use clean tongs/spoon to pick up ice





Diseases transmitted through contaminated water

- Cholera
- **Hepatitis A (Jaundice)**
- Gastroenteritis
- Polio
- Dysentery





Methods to Purify Water

- Chlorination
- Membrane / Micro Filtration
- Reverse Osmosis(RO)
- UV Filtration
- Boiling







Activity 2 Importance of Food Labels



Imagine that your class has manufactured Nutritious Baby food. You have to *market it.*

What do you need to put on the label of the baby food jar?

Activity 2 Continued...

Importance of Food Labels

Design a label:

1) Choose name of product

2) Design the label

3) Do its pricing



Why label Food?

Labels tells what they are purchasing in terms of nutritive value. It helps make conscious selection.

It helps compare food products by value for money





Cross Contamination

It is the transfer of harmful microbes from contaminated raw food to ready- to- eat cooked foods by unhygienic handling practices.

We can prevent food borne diseases if we practice food hygiene.

It can happen at any time when food is being cooked and served





DID YOU KNOW?



All prepackaged foods must be labeled before they are sold



DID YOU KNOW?

The label should:

- Be clearly visible
- Be legible
- Properly adhere to the container





DID YOU KNOW?

Labels should mention additives & allergens which may have accidently entered food!



Information displayed on label!

- 1. Name of the food product
- 2.List of ingredients in descending order of weight
- 3. Symbol for vegetarian/non-vegetarian food
- 4. Nutritional facts
- 5. Food additives and their class/numerical identification number of colours
- 6.Name and address of manufacturer and manufacturing unit
- 7. Net weight of contents and drained weight
- 8.Lot/Code/Batch identification no.





Information displayed on label!

- 1.Date of manufacture dd/mm/year
- 2.Best before date
- 3.If irradiated mention particulars
- 4. Country of origin for imported food
- 5.Instructions for use & disposal of packaging
- 6.Licensing authority and license number
- 7. The label may have pictures and graphics on it

Nutrition Information on label!

Nutrition Facts

Serving Size 1 cup (228g) Servings per Container 2

Amount	Per	Serv	ing
--------	-----	------	-----

Calories 280	Calories from Fat 12		
		% Daily Value*	
Total Fat 13g		20%	
Saturated Fat 5g		25%	
Trans Fat 2g		722 7111	
Cholesterol 2mg		10%	
Sodium 660mg		28%	
Total Carbohydrate 31g		10%	
Dietary Fiber 3g		0%	
Sugars 5g			
Protein 5g		-	
Vitamin A 4%		Vitamin C 2%	
Calcium 15%		Iron 4%	

Percent Daily Values are based on a 2,000-calorie diet. Your daily values may be higher or lower depending on your calorie needs.

	Calories:	2,000	2,500
Total Fat	Less than	65g	80g
Sat Fat	Less than	20g	25g
Cholesterol	Less than	300mg	300mg
Sodium	Less than	2,400mg	2,400mg
Total Carbohydrate		300g	375g
Fiber		25g	30g
0-11			

Calories per gram:

Carbohydrate 4 Fat 9 Protein 4





Labels
warn
about
sugar, salt
& fats levels
also!

Check how much fat, sugar and salt is in your food





Sugars



Fat



Saturates



Salt

Remember that the amount you eat of a particular food affects how much sugars, fat, saturates and salt you will get from it.





















Activity 3: Can you classify contaminations as Biological, Chemical, Physical

Moldy peanuts Staphylococci Washing soda Stapler pin Rat droppings Glass **Pesticide** Hair

Activity 3: Answers!

Biological, Chemical, Physical

Biological

Moldy peanuts

Staphylococci

Rat Droppings

Physical

Stapler pin

Hair

Glass

Chemical


Washing Soda

Pesticide

Activity 4: Match the following!

- Semi-perishable
- Ready-to-eat
- Perishable
- Non-perishable





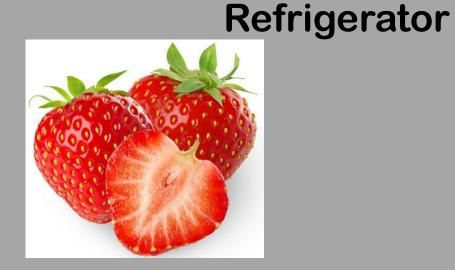


Activity 5: Memory Game (Food Basket)

- You will be shown a tray with 8 food wrappers or food pictures for 30 seconds
- On the score card given to you, classify these foods under the following type of storage space written on the score card
- STORAGE SPACE
 Fruit basket | Freezer | Refrigerator | Store cupboard

Activity 5: Memory Game (Food Basket)

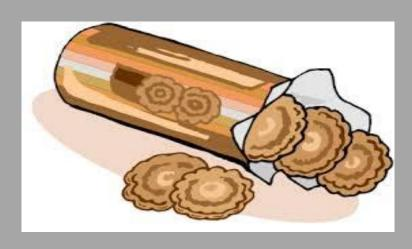












Store cupboard



Freezer

Activity 6: Match the Following!

Column 1 to Column 2 (items in Column 2 may be used more than once)

	Column 1		Column 2
Α	Food Poisoning	1	Curdled milk
В	Food infection	2	Botulism
С	Allergy	3	Tree nuts
D	Worm infestation	4	Hepatitis A
Ε	Food spoilage	5	Trichinella
		6	Pasteurized milk
		7	Banana
		8	Olive oil

Activity 6: Match the Following!

Column 1 to Column 2 (items in Column 2 may be used more than once)

	Column 1		Column 2
Α	Food Poisoning	1	Curdled milk
В	Food infection	2	Botulism
С	Allergy	3	Tree nuts
D	Worm infestation	4	Hepatitis A
Е	Food spoilage	5	Trichinella
		6	Pasteurized milk
		7	Banana
		8	Olive oil

Activity 7: Put tick mark in right places!

- Cutting raw and cooked food on the same chopping board
- Cooling hot food in the refrigerator
- Making maximum use of refrigerator space by overstacking it
- Cooking frozen chicken after it has been thawed
- Opening the refrigerator door often for proper ventilation
- Holding hot foods above 63 °C and cold foods below 5 °C

Activity 7: Put tick mark in right places!

- Cutting raw and cooked food on the same chopping board
- Cooling hot food in the refrigerator
- Making maximum use of refrigerator space by overstacking it
- √ Cooking frozen chicken after it has been thawed
- Opening the refrigerator door often for proper ventilation
- √ Holding hot foods above 63 °C and cold foods below 5 °C

Activity 8: Mrs. Kapoor has purchased a new fridge!

 Guide her and tell her where she has gone wrong while placing food in the refrigerator!



- 1. Do not store ready to eat foods and raw food side by side
- 2. Store raw food below cooked food
- 3. Keep all food items covered
- 4. Do not store bananas and apples in refrigerator
- 5. Keep vegetables in the crisper

Activity 9: Visit nearest supermarket & check labels of at least 6 of your favorite foods!

- Are number of servings mentioned on the label?
- How many grams of sugar is present in one serving?
- How many grams of fat does the food contain/serving?
- How much saturated fat is present in one serving?
- How many grams of salt does the food contain per serving?
- Does the food make any special nutritional claims?
- Based on the traffic light system of labeling food, how would you rate the food?



